
Chapter **1**

Perspectives of the Primary Source Creator, Selector, and Learner

Ken Carano, Western Oregon University


Tina M. Ellsworth, Northwest Missouri State University Before reading this chapter, take a couple of minutes yourself to analyze the image in Figure 1. What do you see? What is this image portraying? What in the image makes you believe that is what is being portrayed? What questions does this image generate? What caption would you give this image? (See Appendix A for possible responses.)

Figure 1. Woman Suffrage Illustration.



Now, look at the image in Figure 2. What do you see? What is this image portraying? What in the image makes you believe that is what is being portrayed? What does the text imply? What questions does this image generate? What caption would you give this image?

Figure 2. We, the Women of the Iroquois.




Using Inquiry to Prepare Students for College, Career, and Civic Life. (Elementary Grades)

You have now analyzed two images, using the types of analysis techniques recommended by the Library of Congress. Now, look at Figure 3. You will notice that it provides a new lens for the story being told in the previous images. How does this new information change your perspective after seeing the images in their full context?

In this chapter, we provide a sampling of some of the various lenses people use while working with sources. In order to do this, we explore perspective analysis across social studies disciplines and the different conceptualization perspectives taken, such as creator, selector, and learner (See Appendix B for Key Term Definitions).

Figure 3. Savagery to "Civilization"



SAVAGERY TO "CIVILIZATION" THE INDIAN WOMEN: We whom you pity as drudges reached centuries ago the goal that you are now nearing

Note. Keppler, U. J. (1914). Savagery to "civilization" [Drawing]. Library of Congress. https://www.loc.gov/item/97505624/

Perspectives of Primary Source Analysis

Inquiry consists of exploration through the analysis of sources to answer questions (NCSS, 2013). An understanding of perspectives is an important aspect of the exploration process. Perspective taking is complex. It can be as simple as one's point of view, such as Abraham Lincoln's and Stephen Douglas' views on the extension of enslavement (see Lincoln-Douglas Debates) during the Antebellum era. On the other hand, it may be much more nuanced as it may represent a disciplinary perspective. For example, historical perspective taking "refers to the ability to understand how people in the past viewed their world at various times and in various places to explain why they did what they did" (Huijgen et al., 2016, p. 110), while geographic perspectives, economic perspectives, and civic perspectives all represent alternative lenses in which to view subject matter. What is often less discussed are the underlying, and sometimes subconscious, perspectives that the creator, selector, and learner bring to the primary (or secondary) source analysis. This latter point, including potential issues within the questions asked (and not asked) in Figures 5-8 that center Whiteness, will be discussed below in the "Conceptualizing Perspective Taking" section. It should be noted that the authors have chosen to capitalize "White" and "Whiteness" because of the power associated with these concepts is a critical component when analyzing any source. The authors believe capitalizing these words, just as "Black," "Brown," and "Indigenous" are capitalized, unmasks the vagueness of "White" and reminds us that there are always power dynamics at play (Painter, 2020).

In the activity you completed at the beginning of the chapter, you approached and engaged with the source from a unique perspective influenced by many variables, such as past experience, as well as the knowledge and information provided. You also likely brought in a specific disciplinary perspective to the analysis, regardless of whether you were aware of it. For many, that may have been an historical perspective. On the other hand, if you are a geographer, it may have been a geographic one. If you are teaching an economics course, that may be the perspective you are using. The same is true for a civics course. What we want you to be cognizant of is that, whether you realize it or not, you are always actively engaging in perspective taking.

Let us revisit *Savagery to "Civilization"* (Figure 3) again with greater intentionality and focus on perspective taking, particularly from the most commonly taught social studies disciplinary lenses. NCSS defines social studies as "the integrated study of the social sciences and humanities to promote civic competence...drawing upon such disciplines as anthropology, archaeology, economics, geography, history, law, philosophy, political science, psychology, religion, and sociology" (NCSS, 1994, p. vii). This same multidisciplinary perspective frames the C3 Framework, so we wanted to demonstrate how to use

disciplinary lenses in particular when examining a single source. For this illustration, we have chosen to focus on the four common disciplines within the social studies: geography, history, economics, and civics.

This time, when we engage with the source, we will use the Library of Congress' teacher's guide for analyzing primary sources that has students "observe, reflect, and question" (Figure 4). When observing, students are asked to closely examine and note details of the source without making inferences. When reflecting, they are encouraged to generate and test a hypothesis about a source. Lastly, they are invited to ask questions of the source that will likely lead to more observations and more reflections. This is an iterative process that allows students to move in and out of any of these categories at any time. Students can complete this analysis through either a downloadable copy or an interactive copy of the Primary Source Analysis Tool. Depending on the type of source the students are examining, the guiding questions provided in the Library of Congress Teacher's Guides will vary.




Figure 4. The Library of Congress "Teacher's Guide for Analyzing Primary Sources"

Note. This teacher's guide shows teachers the types of questions that would be included in each of the three categories.

Perspective Analysis Across Social Studies Disciplines

Oftentimes when having students analyze primary sources, the default method for analyzing appears to be using an historical lens (Jennings & Ekiss, 2016). Therefore, we are providing and discussing additional examples of discipline-specific questions that lead students through the "observe, reflect, and question" model. Figures 5-8 show discipline-specific questions that could be asked of *Savagery to "Civilization."* We pulled college, career, and civic readiness indicators from dimension 2 of the C3 Framework (NCSS, 2013) to guide us in the creation of the questions. After reading this section, go back to the introductory activity and determine which disciplinary lens you used for your own analysis.

You will notice that Figures 5 and 6 differ in the focus of their questions even though they are investigating the same image. The geography analysis questions (Figure 5) have a spatial focus while the historical lens questions (Figure 6) are more focused on time and sequence.

Figure 5. Geographic Lens Questions

Elementary D2.Geo.5.3-5. Explain how the cultural and environmental characteristics of
places change over time.

Geographic Lens Questions | Dimension 2: Human-Environment Interaction

Observe	 What is the physical geography in the image? How does the physical geography differ between the people on the left compared to those on the right? How do humans and the environment affect each other?
Reflect	 How do you think the people on the left use this physical environment compared to the people on the right? How do the humans, landscape, and physical features in the image reflect cultural human-environmental interaction?
Question	 What do you wonder about the environment in this image? What questions do you have about the spatial aspects of this image?

Note. These are questions to help students analyze the primary source from a geographic disciplinary perspective.

As a result, using this image for these two analysis sets will lead to quite different conclusions. For example, while analyzing through a geographic lens, students will likely focus their analysis on how the people in the image impact and are impacted by their physical environment. In contrast, while analyzing from a historical lens, the student discussion may evolve into White women's social roles during this time period and contrasting White women's rights in the United States of America and Iroquois women's rights in the Iroquois nation.

Students with a geographic lens will likely share that they see trees, mountains, rocks, and clouds, while students observing with a historical lens will notice the women in the picture and how they might be responding/interacting. A historical lens might also cause students to recognize the women's suffrage movement and the history of colonization, and they might draw the conclusion that these White women are attempting to colonize the Indigenous territory. They may also consider how White Supremacy is depicted here with White women fighting for suffrage while not even considering that other cultures may be more progressive than them. Additionally, students may consider the historical interactions between colonizers and Indigenous people that might impact what is happening in the moment being depicted.

Figure 6. Historical Lens Questions

	Historical Lens Questions Dimension 2: Perspectives	
Elementary D2.His.4.3-5. Explain why individuals and groups during the same historical period differed in their perspectives.		
Observe	 What are the White women's actions on the left? What are the Iroquois women's actions? 	
Reflect	 How do the perspectives of the White women on the left appear to differ from the Iroquois women? What do you think are the differences in U.S. White women's societal roles compared to Iroquois women's roles? 	
Question	1. What do you wonder about women's perspectives during this historical period?	

Note. These are questions to help students analyze the primary source from a historical disciplinary perspective.

Later, students can apply a geographic lens and consider how walking up a mountain or hill may send a message in the same way that having Indigenous women on the right of the rock also does. Students should consider how the geography of the image impacts its interpretation, but also potentially sheds light on the author's purpose or perspective. Then, as they shift towards a historical perspective, students will consider how societal roles are different for the two groups of women on this land, both at the time this was created and in the present day. It is important to note here that students may be employing various lenses iteratively. Teachers should remain cognizant of what students are doing and pose questions that forge those various analyses.

In Figure 7, the same image (*Savagery to "Civilization*") is analyzed using an economic lens. This time, rather than spatial or time and sequence aspects, students are analyzing the image for relationships of various economic concepts, such as incentives, choices, and costs and benefits. As a result, the focus of student thinking will likely be on the economic aspects of decisions being made by the U.S. and Iroquois women.

In this particular image, students may choose to focus on the content of the poem discussing the Iroquois because it provides a way to compare and contrast as it shares realities for Iroquois women while the title claims that these are realities White women do not have. Students will likely notice that the Iroquois women had the right to own property, make treaties, raise up and dispose of chiefs, and enact domestic and foreign policies. Students may comment that they recognize that Iroquois women have more economic freedom than White women do because they are treated equally to men.

Economic Lens Questions Dimension 2: Economic Decision-Making		
Elementary D2.Eco.1.3-5. Compare the benefits and costs of individual choices		
	1. What choices do you see the people making?	
Observe	2. What words relating to cost and benefit do you notice in the image?	
	3. What words relating to cost and benefit do you notice in the text?	
	1. What are the economic benefits and/or of the choices being made by both women's groups?	
Reflect	2. What economic benefits do you notice for the Iroquois women in the text?	
	3. What appear to be the economic costs and benefits to the Iroquois women of the White women on the left's choices?	
Question	1. What do you wonder about the economy for both groups of women?	

Figure 7. Economic Lens Questions

Note. These are questions to help students analyze the primary source from an economic disciplinary perspective.

The civic lens analysis questions (Figure 8) provide a fourth way of inquiry for students. This time, students focus on rights and roles in a civic society. Studying from this lens, students may be focusing on public policy issues and comparing and contrasting women's suffrage perspectives between the U.S. nation (i.e., White women's fight for suffrage while women of Color are left out) and the Iroquois nation.

Students and teachers may notice some overlap between these various lenses. This is the power of the social studies. The questions from various lenses almost always cross over into others, which has the power to deepen student understanding. Students may consider that while the White women are often perceived as progressive in the fight for suffrage, the Iroquois were more progressive. Students may suggest that the Iroquois see the White folks as threatening their way of life because White people were not as progressive as they were.

There is not one way to analyze a source. As one can see, analyzing *Savagery to "Civilization"* takes various forms and leads to multiple considerations within a single image, such as human and environmental interactions, public policy, differing nations' view on the roles of women and women's suffrage, and economic incentives for such roles and rights. While they are not mutually exclusive, by understanding different types of questions and concepts that can be used through differing disciplines, teachers may find it easier to combine the disciplines while teaching a topic. Juxtaposing these four disciplinary lenses can provide the investigator a richer and more nuanced understanding of events. As we discuss in the next section, though, there are still more layers of perspective to gain a greater critical and culturally responsive understanding of topics.

Civic Lens Questions Dimension 2: Processes, Rules and Laws		
Elementary D2.Civ.14.3-5. Illustrate historical and contemporary means of changing society.		
Observe	1. What are the people doing in the image?	
Reflect	 How do the White women's actions on the left portray a changing society? What "rights" do you see being demonstrated in the image? 	
Question	 What do you wonder about women's role in society at the time of the image? 	

Figure 8. Civics Lens Questions

Note. These are questions to help students analyze the primary source from a civic disciplinary perspective.

Conceptualizing Perspective Taking

While this brief exercise exposes the reader to one way to conceptualize perspective taking, that is, through four disciplines within the social studies, these are not the only variables educators should be mindful in relation to perspective taking. As becomes obvious in the initial activity in which you analyzed three different iterations of Savagery to "Civilization," when presented with additional or changing information of the event, perspectives change. Therefore, when compiling primary source sets for students, teachers must consider the perspective of the creator of the source, the perspective of the selector of the source, and the perspective of students or learners who will be engaging with the source. Understanding these positionality perspectives serves many purposes. As a learner who is engaging with a source, having a greater awareness of a source's perspective better positions the learner to make sense of the source and the potential unintentional consequences of learning about that source's topic with the methods being used. In a broader sense, understanding the perspective of the source and its creator situates learners to understand the historical context, and helps them discern a broader, unspoken message. The learner can then actively seek out various perspectives of a single event, issue, or time in history so they can understand it more holistically. Simultaneously, by engaging in contextualizing and perspective taking simultaneously, students are less likely to engage in presentism (Seixas, 2017) and have a better, and arguably more accurate, analysis of the source.

Creator Perspectives

Primary sources are created by humans who often have a specific reason and purpose for creating the source, be it writing a document, taking a photo, creating an artistic piece, composing a song, etc. Therefore, in order to better understand the source, we must ask questions that specifically get at the perspective of the one who created the source." Doing so is enacting a historical thinking skill known as "sourcing" (Wineburg, 2000). The reader might find themself asking questions like:

- 1. Who created this?
- 2. Why was it created?
- 3. When was it created?

- 4. Who was it created for?
- 5. What was happening at the time it was created?

Being cognizant of creator perspectives is critical not only in helping teachers make sense of the artifacts themselves, but also in positioning them to make better choices about which sources to use in their classrooms, as the author's lens is likely going to influence students' perspectives on a topic being investigated. For example, in the primary source used throughout this chapter (*Savagery to "Civilization"*) knowing some background information on the illustration's author, Joseph Keppler, provides additional information in understanding his perspective in creating some of his subjects and the language he uses. Keppler was a White male cartoonist, an Indigenous advocate, and the son of the founder of the satirical publication, *Puck* (Harding, 2018). Knowing these creator details may help the selector and learner gain a greater understanding of the work. For example, in this instance, being aware of Keppler's Indigenous advocacy and satirical background brings more context to the creator's image caption and the Iroquois women in the illustration, as they observe the White women on the left. Likewise, it can help teachers to more clearly see how specific sources might have been included, or excluded, from a history textbook.

Selector Perspective

Research continues to show a long-standing preference for teaching color-evasiveness, what we would argue is also known as the perpetuation of a White, male-dominated perspective, in social studies classrooms (Gilbert, 2017). One way teachers can actively work against this is to be cognizant of the perspectives that are present and to amplify those who are either marginalized or altogether silenced. This means going beyond Lincoln and Douglas to understand the debate about the expansion of slavery in the 1850s to include counternarrative voices of people who were oppressed in the United States' institution of enslavement, or People of Color living "free" in a country where they were still not able to exercise a basic right of suffrage. Second, in order to facilitate critical student thinking, understanding which disciplinary lens and whose historical voice are being used is important. For example, in Figure 3, if an African American woman were in the image on the right staring at the White women marching for suffrage, this would allow exploration of another context of the women's suffrage movement. Analyzing the author Joseph Keppler's background from an Indigenous critical orientation students can confront the power dynamics and lack of an Indigenous voice in the construction of his drawing. (For details, see the chapter "How Does an Indigenous Critical Orientation Change the Story?" in the companion edition of this book for the secondary grades.) One can also analyze the image from a religious studies framework (see the chapter "How Does a Religious Lens Impact the Story?" in the companion edition of this book for secondary grades). Using this lens, students could analyze how the use of religious symbols is embedded in cultures. Additionally, the selector may use Black Historical Consciousness, which explores Black people's humanity and dismantles the White, maledominated perspective while calling on educators to use teaching methods that reconsider which sources should be selected and how they should be interpreted (King, 2020).

Arguably, and most importantly, if the selector (i.e., teacher) is choosing the questions that the learners will use in their analysis of understanding this perspective, the question wording needs to undergo critical analysis prior to sharing it with the learner. For example, in the analysis questions in Figures 5-8, each time a question refers to the women on the left, the words "White women" are used. Imagine if the authors had instead not included the word "White," which often happens when discussing women's suffrage during this time period. This would have the result (while possibly subconscious, nevertheless, problematic to the learning experience) of centering Whiteness (i.e., choosing the feelings and comforts of White people over Black, Indigenous, and People of Color, or BIPOC) in the women's suffrage movement over the voices and experiences of women of Color. Additionally, in the same analysis questions (Figures 5-8), imagine a similar scenario with "women" taken out of the phrase "Iroquois women." It could be argued that this is erasing their intersecting identities as Indigenous and women, which leads to the danger of the learner, consciously or subconsciously, treating the Indigenous women as an "other." These are a couple of examples, which unfortunately are often too easily made. Finally, when discussing questions chosen, one must also consider the impact of questions left out by the selector. For example, none of the questions in Figures 5-8 asked students to analyze the photo's use of wording in the title Savagery to "Civilization." Now, imagine if an Indigenous child is one of the learners in this exercise, what is that telling them about Indigenous women? Additionally, what is that telling the non-Indigenous student about Indigenous people when they haven't been told to unpack the author's choice of using the words "savagery" and "civilization" in the title? No matter the best intentions of teaching critical analytical skills through this activity, not addressing this title in analytical questions is likely to portray an offensive and White supremacist message to many and lead to conscious or subconscious stereotypes and White supremacist ideologies.

These questions, selected and not selected, show just a couple of the reasons that selector questions should include peer review, self-reflection, and possible revision so that the selector is cognizant of one's own inherent biases and the impact of these biases on the learner's perspectives. Ultimately, there is no absolute perspective. An important aspect is that students learn to see sources from different lenses rather than a lens that centers Whiteness, which unfortunately is too often the case.

Learner Perspective

Another important consideration is our students' perspectives, opinions, and beliefs. We must be aware that students approach and engage with sources with an individual perspective framed by their lived experiences. In a recent article on students' perceptions of museum content, researchers Burgard and Boucher (2016) found that students of different racial backgrounds experienced a historical site in completely different ways because of their own perspectives. As educators, we must be cognizant of the myriad of perspectives students bring to our classrooms, include sources that tell stories of people who look like them, and provide new ways of thinking about something in the past by challenging the dominant narrative (i.e., majority cultural practice). It is beneficial to intentionally seek out perspectives they have not already considered. This will also enable teachers to facilitate deeper thinking among students as they learn how to discern perspectives of sources and their creators.

In addition, we must help students understand that they, too, have a perspective, and that they approach every source from that lens, albeit subconsciously. Students must acknowledge their own perspective and how it shapes individual understanding before being able to begin to understand perspectives of people in the past. Oftentimes, as teachers, when we encounter a source, we think the perspective appears so glaringly obvious, and/or our thought process is so swift, we do not realize how we have already answered some of these questions for ourselves. However, this was a skill we were explicitly taught, and we have to teach our students to do the same.

Conclusion

Throughout this book, you will be confronted with new disciplinary perspectives and differing human lenses in which the same primary source can be analyzed. Be mindful of which one is being engaged. Challenge yourself on how you could take what has been created and analyze it from a different perspective. Reflect upon how that would change your understanding and the types of questions it would provoke. Additionally, authors in subsequent chapters will also have you consider notions of power and access when examining perspectives and sources. Many voices have traditionally been excluded in the social studies. Many terms have power connotations and influence one's perception of events (i.e., exploration vs. invasion, slavery vs. enslavement, internment vs. incarceration). Many primary sources about a group do not come from that group. Understanding these dynamics is crucial to analyzing sources.

References

- Burgard, K. L. B., & Boucher, M. L., Jr. (2016). Same story; different history: Students' racialized understanding of historic sites. *Urban Review*, 48(5), 696–717. https://doi.org/10.1007/s11256-016-0374-9
- Gilbert, L. (2017). Notes on understanding and valuing the anger of students marginalized by the social studies curriculum. In P. Chandler & T. Hawley (Eds.), *Race lessons: Using inquiry to teach about race in social studies* (pp. 379–395). Information Age Publishing.
- Harding, C. (2018). Popular justice and the regulation of trade: Muckraking, rough music, political cartoons and the vilification of entrepreneurial heroes. *Law and Humanities*, 12(2), 204–228.
- Huijgen, T., van Boxtel, C., van de Grift, W., & Holthuis, P. (2016). Toward historical perspective taking: Students' reasoning when contextualizing the actions of people in the past. *Theory and Research in Social Education*, 45(1), 110–144.
- Jennings, S., & Ekiss, G. O. (2016). A geographic perspective for analyzing primary sources. *Social Education*, 80(5), 304–308.
- King, L. J. (2020). Black history is not American history: Toward a framework of Black Historical Consciousness. *Social Education*, 84(6), 335–341.
- National Council for the Social Studies. (1994). *Expectations of Excellence: Curriculum Standards for Social Studies*. Bulletin 89. National Council for the Social Studies.
- National Council for the Social Studies. (2013). The college career and civic life (C3) framework for social studies state standards: Guidance for enhancing the rigor of K-12 civics, economics, geography, and history. National Council for the Social Studies. www.socialstudies.org/C3
- Painter, N. I. (2020, July 22). Why "white" should be capitalized, too. *The Washington Post*. https://www.washingtonpost.com/opinions/2020/07/22/why-white-should-becapitalized/
- Seixas, P. (2017). A model of historical thinking. *Educational Philosophy and Theory*, 49(6), 593–605. https://doi.org/10.1080/00131857.2015.1101363
- Wineburg, S. (2001). Historical thinking and other unnatural acts: Charting the future of teaching the past. Temple University Press.

Appendix A

Possible Responses to Figures 1-3

Figure 1. Woman Suffrage Illustration

- What do you see?
 - People, (White) women, flag that says woman suffrage, trees, clouds, black and white, dresses, cane
- What is this image portraying?
 - A protest for woman suffrage, a parade
 - Fighting for suffrage will be an uphill battle
- What in the image makes you believe that is what is being portrayed?
 - There is a flag that says "Women's Suffrage."
 - There are a lot of women.
 - It looks like they are in a line.
- What questions does this image generate?
 - Where does this take place?
 - When was this created?
 - Why was this made?
 - Did this really happen?
- What caption would you give this image?
 - Women march for the right to vote
 - Women demand voting rights

Figure 2. We, the Women of the Iroquois

- What do you see?
 - women of the Iroquois, trees, rocks, sky, baby, black and white, it's cold outside, a poem
- What is this image portraying? What in the image makes you believe that is what is being portrayed?
 - A day in the life of women of the Iroquois. I think this because of the title of the poem.
 - The strength of Iroquois women. Because there are no men in the picture and women are talked about in the poem.
 - Curiosity. It looks like they are looking for something.
 - How Iroquois women are viewed in their culture. I think this because of what the poem says.
- What does the text imply?
 - The text suggests that women are valued in their culture. They have equal status to men.

Appendix A continued Possible Responses to Figures 1–3

- What questions does this image generate?
 - What are they looking at?
 - Are they scared?
 - Is this real?
- What caption would you give this image?
 - The Women of the Iroquois
 - We are powerful.
 - We are important.

Figure 3. Savagery to "Civilization"

- What do you see?
 - Iroquois women looking at the white women, White women, landscape/geography, White women walking up a hill, the title and subtitle of the image
- What do you think is the message of the creator of this source?
 - That Iroquois women have had more rights in their culture than the White women have.
 - The United States and its founders have believed that Indigenous peoples are beneath them, and yet the women of the Iroquois have more rights than White women have.
- What questions do you have about this image?
 - Who made it? When? What was happening in the United States at the time?
 - Is it true that Iroquois women had more rights? Do they still?
 - How do the rights of white women in the United States compare to Iroquois women in the United States? Are they treated the same or different?
 - What event is this depicting? What is the relationship between the Iroquois women and White women at this time?

Appendix B Key Term Definitions

Contextualizing: to place something in the situation and conditions in which it occurs.

Creator: the one who brings something into existence.

- **Investigator**: one who is critically analyzing the source(s).
- Learner: one who is engaging with the source.
- **Presentism**: an uncritical adherence to present-day attitudes, especially the tendency to interpret past events in terms of modern values and concepts.
- **Selector**: the one who chooses what sources will be used in the learning process and how they will be used.
- **Whiteness**: the way that white people, their customs, culture, and beliefs operate as the standard by which all other groups are compared (National Museum of African American History & Culture).